






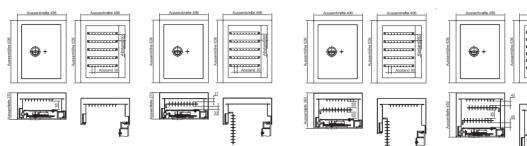


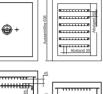
KEY SAFE **MST I**













MST I-50

MST I-100

MST I-150

MST I-300

Model	Externa Height	al dim. i ^{Width}	in mm _{Depth}	Distribution of the key bars	Number _{Hooks}	Door 1 / 2-leaf	Weight ^(Kg)
MST I-50	636	496	270	5 bars with 10 hooks each on the back wall	max. 50	1-leaf	85
MST I-100	636	496	270	1 partition wall, 5 strips per side, each with. 10 hooks	max. 100	1-leaf	90
MST I-150	636	496	360	5 strips with each. 10 hook backwall, 1 partition wall, 5 bars per side with 10 hooks each	max. 150	1-leaf	112
MST I-300	636	496	450	6 strips with 10 hooks each on the back wall; 2 partition walls, per side 6 strips with 10 hooks each	max. 300	1-leaf	126

LOCKING OPTIONS

	Standardlocking	Optional locking systems					
					-4		
	+				•		
Model	Double-bit key lock	Mechanical combination lock	Elektronic combination lock	Elektronic combination lock*	Double lock** (2 Double-bit key locks)		
MST 0-50							
MST 0-100							
MST 0-150							
MST 0-300							

with emergency key, protruding approx 25 mm **other lock combi nations poss



As of 01/2022 - decorative material not included in the scope of delivery- Technical changes reserved.

9 **KEY SAFES** Müller Safe GmbH In der Hirtenwiese 6 35745 Herborn, Germany www.mueller-safe.de

